CMY Zoom 250











CMY Base - Included





3.5" (342.9mm) 18" (457.2mm)

CMY Zoom 250 Dimensions

The CMY Zoom 250 by Elation Professional is a fixed position 250W color mixing wash fixture featuring a CMY subtractive color mixing system based on graduated cyan, magenta and yellow dichroic filters as well as using 7 dichroic filters (5 colors, CTB, CTC + white), allowing for continuous, variable speed, color scrolling in both directions.. This unit uses a 250W Philips MSD250/2 discharge lamp providing up to 3,000 hours estimated lamp life. The CMY Zoom 250 is designed to run in 3 operation modes: DMX controlled via 11 channels, stand alone or sound active mode. Control is via 3 pin DMX data first in and out cables. This unit also features remote DMX adjustable mechanical dimmer, strobe, motorized zoom allowing for a maximum beam angle of 22° and a minimum beam angle of 8° as well as an effect wheel with frost and 180° beam shaper for added beam control. The unit is rated IP 20 and is designed for indoor use only. The CMY Zoom 250 includes a hanging yoke mounting bracket, base plate and safety eyelet for installation.

FEATURES

- 250W CMY color mix fixture
- Switchable color change modes: mode 1: only full colors, mode 2: color-change at every position
- Rainbow-effect with adjustable speed in both directions
- 7 Dichroic Filters: 5 Colors, CTB, CTC + White
- Frost filter for softer beam
- High output luminous-efficiency parabolic mirror
- Glass dichroic reflector
- Mechanical high speed shutter & pulse effect
- 150mm fresnel lens
- 180° beam shaper (flatten and position beam)
- Automated beam from 8°-22° via DMX
- 4 Digit L.E.D. Display
- DMX control via 11 channels
- 3 operation modes: DMX controlled, stand alone or sound activated via built in microphone
- Magnetic ballast

TECHNICAL SPECIFICATIONS

• DMX Channels: 11 DMX channels, RDMX - Remote DMX addressing



POWERED BY

- Control: USITT DMX-512, 3 pin XLR serial input/output
- Dimmer: Mechanical dimming 0-100%
- Zoom: 8° 22° motorized zoom
- Power supply: 115/208/230/240V AC
- Power consumption: 500VA
- Fuse: 10A magnetic ballast
- Lamp: PHILIPS MSD-250/2
- Lamp life: 250W, 8500°K, 2000HR
- **Dimensions:** (LxWxH-without barn doors) 15" x 18"x 13.5" / 381mm x 457.2mm x 342.9mm
- Weight: 36 lbs. / 16.3 kg
- Rigging: 1 x Hanging Yoke (Bracket)
 - 1 x Base Plate
 - 1 x Safety Eyelet

CMY Zoom 250




COLORS

- The CMY Color mixing system is based on graduated cyan, magenta and yellow filters.
- A continuous range of colors may be achieved by varying the amount of each filter from 0-100%
- 7 Dichroic Filters: 5 Colors, CTB, CTC + White
- Continuous Color Scroll using color filters
- Rainbow-effect with adjustable speed in both directions



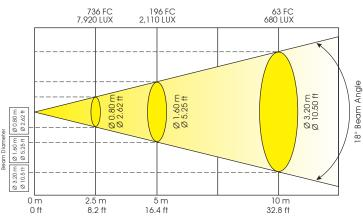




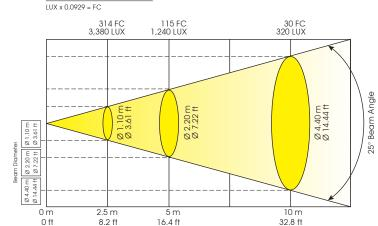


PHOTOMETRICS









DMX TRAITS

- Channel 1 Color wheel 1
- Channel 2 Cyan color wheel
- Channel 3 Magenta color wheel
- Channel 4 Yellow color wheel
- Channel 5 Shutter, strobe
- Channel 6 Dimmer intensity
- Channel 7 Effect wheel
- Channel 8 Zoom
- Channel 9 Colour macros CMY and colour wheel
- Channel 10 Speed of CMY and dimmer
- Channel 11 Lamp on/off, reset, internal programs